10FT X 10FT BACKLIT "CORNER" SEG TRADE SHOW DISPLAY

ASSEMBLY INSTRUCTION

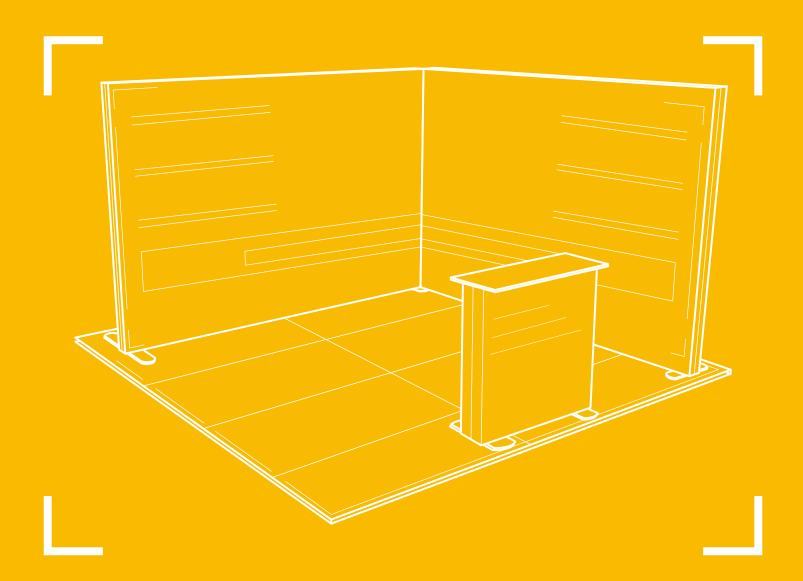




User Friendly



Cutting-Edge Design



Components.

01 — Profile with LED Stripe


02 — Side Profile with Cable

03 — Side Profile without Cable

04 — Inner Strut




05 ———	Base Plate
06 ———	Bottom Connector
07 ———	Side Connector
08 ———	Corner Connector
09 ———	Middle Feet
10 ———	Middle Cross Connector
11 ———	Connecting Cable



10ft SEG Backlit Backwall Assembly Instruction

Applies to: 10ft x 8.2ft



- **01** Profile with LED Stripe (x6)
- **02** Profile with Cable (x2)
- **03** Profile without Cable (x2)
- 04 Inner Strut (x7)

- **05** Base Plate (x2)
- **06** Bottom Connector (x2)
- **07** Side Connector (x4)
- **08** Corner Connector (x2)
- 10 Middle Cross Connector (x2)
- 11 Connecting Cable (x4)
- **12** Power Supply with Device Plugin (x2)

Storage & Care:

Store in a cool dry location. Clean hardware with a damp cloth. Machine wash the graphics in cold water on a gently cycle. Air dry only. Use a steamer for wrinkles. Never dry-clean.

10ft SEG Backlit Counter Assembly Instruction

Applies to: 3.3ft x 3.3ft



- **01** Profile with LED Stripe (x2)
- **02** Profile with Cable (x2)
- **03** Profile without Cable (x2)
- **05** Base Plate (x2)

- **08** Corner Connector (x2)
- 12 Power Supply with Device Plugin (x1)
- 13 Tabletop Panel with LED Stripes (x1)

Storage & Care:

Store in a cool dry location. Clean hardware with a damp cloth. Machine wash the graphics in cold water on a gently cycle. Air dry only. Use a steamer for wrinkles. Never dry-clean.